
GASOLINE GENERATOR

The First EFI Low-CO Generators





6.5 SBCG Marine Gasoline Generator

A Leader in Technology

Westerbeke is the first company to bring constant speed electronic fuel injected (EFI) generators to the marine market as well as the first low carbon monoxide generators.

EFI & Electronic Speed Control

The 6.5 SBCG, 60Hz (5.4 SBCG, 50Hz) "low-profile" generator features electronic fuel injection providing optimum fuel efficiency, easy starting and improved reliability. In conjunction with EFI, electronic speed control (via electronic governor) maintains the engine at a constant speed (precise frequency regulation) and eliminates "bogging down" when load is applied.


Smooth, Quiet & Compact

The 6.5 SBCG has one of the smallest envelopes available for a gasoline generator with its power rating. Operating with 3-cylinders and a balance shaft that virtually eliminates vibration, the generator is smooth running and very quiet at an electronically controlled 1800 or 1500-rpm.

Durable & Reliable

The 6.5 SBCG uses a heavy duty industrial base engine for long lasting service. The unit also operates at 28% of its maximum engine speed, so the owner can expect more durability and reliability compared with competing 3000 and 3600-rpm units running near maximum engine speed.

Westerbeke EFI, low-CO gensets are designed to operate in extreme ambient temperatures and incorporate a returnless fuel system to help eliminate fuel vapor-lock.



6.5 SBCG Marine Gasoline Generator

Five Year Limited Warranty

The 6.5 SBCG is backed by Westerbeke's 5-year limited warranty. The presence of Westerbeke in over 65 countries around the world provides customers with easy access to parts, service and technical support. Established in 1937, Westerbeke is committed to providing its customers with quality products and unequaled after sales support.

Standard Features

- Simple, "one touch" start/stop control panel with running hour meter and LED lights
- Electronic fuel injection
- Returnless fuel system
- Electronic governing
- Safety shut-downs overspeed, low oil pressure, high exhaust temperature
- Fresh water cooling and coolant recovery tank
- Field convertible to 50 or 60Hz
- A.C. circuit breaker
- 12 amp battery charger
- 90° water injected exhaust elbow
- Belt-driven, raw water pump
- Vibration isolators
- Lube oil drain hose
- Belt guard
- Operators' manual and parts list
- Meets U.S.C.G. regulation 33CFR-183





Generator Design

DESIGN: Brushless, four pole, revolving field.

VOLTAGE REGULATION: Standard +/- 5% no load to full load. **FREQUENCY REGULATION:** .5 Hz (1%) no load to full load. **INSULATION:** Class "H" as defined by NEMA MG1-1.66.

TEMPERATURE RISE: Within NEMA MG1-22.40 operating at full load. **COOLING:** Cast centrifugal blower, direct connected.

ELECTROMAGNETIC INTERFERENCE LEVEL: Exceeds requirements for most marine radio-telephones and standard TV's.

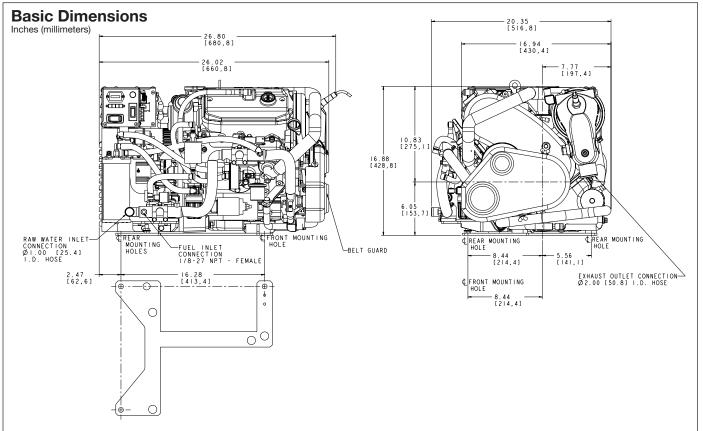
	Electrical Characteristics					Ratings		Engine	
Model	Volts	Amps	Hertz	Phase	Wire	Power Factor	KW	RPM	Start
6.5 SBCG-614	120	54.1	60	1	4	1.0	6.5	1800	Remote
5.4 SBCG-514	230	23.4	50	1	4	1.0	5.4	1500	Remote

3 Cylinder, vertical in-line				
4 cycle				
40.3 cu. in. (.66 liter)				
2.56" x 2.61" (65.0mm x 66.3mm)				
9.8:1				
60 Hz-1800 rpm				
50 Hz-1500 rpm				
10.0/8.5 HP				
Not to exceed 25° in all directions				
2.0" OD (50.8mm)				
1.0" OD (25.4mm)				
381 lbs (172.8 kg)				
Semi-spherical type				
Naturally aspirated				
Forced pump				
3.5 quarts (3.3 liter)				
.7 GPH (2.6 LPH) @ 1800 rpm				
.6 GPH (2.3 LPH) @ 1500 rpm				
Electronic				
Full flow, spin on element				
3.0 quarts (2.8 liters)				
Electric type				

Fuel supply	.25" ID (6.35mm)
Starting motor	12 volt, 1.4kW
Battery charging	12 amps, integral electric type
Cold cranking amps	105 amps @ 70 degrees F
Electrical system	12 volts DC, negative ground

Construction	n-Engine Components
Cylinder head	Aluminum
Cylinder block	Cast iron
Crankshaft	Forged crankshaft, four main bearings
Valves	Overhead, rotating type
Fuel system	Throttle body E.F.I.
Cooling system	Fresh water-cooled with heat exchanger
Exhaust manifold	Cast aluminum, fresh water-cooled

Optional Equipment	
Remote start-stop panel	
Ship-shore switch	
Hydro-hush muffler and fittings	
Ship-shore switch	
"A" on-board spare parts kit; "B" extended cruising spare parts kit	t
Anti-siphon valve for overboard cooling water discharge	
Technical Manual	



Drawings are for reference only and should not be used for installation. Detailed installation drawings are available upon request.